# **Journal of Modern Physics**

Vol.12, No. 6, May, 2021

REVIEWER's Comments on Paper ID 7504352:

### **Detection and Determination of the Variation of the Speed of Time**

By Robert M L Baker, Jr. Bonnie S. Baker and Fangyu Li

- p. 1, Might consider renaming to "the spatial dependence of the flow of time"
- p. 4, Line 12, not the first measurement as next sentence indicates

Line 13, Consider re-ordering and rewording

Line 14, Consider re-ordering and rewording

- p. 6, Table 1. Recommend removing highlighting unless a key or legend is added
- p. 8, Lines 8, 9 and 10, Exclamation marks are no longer used in academic papers This statement seems to defeat your premise so I would recommend you delete it
- p. 9, I'm not sure a broken clock would be preferred by Occam's razor you might want to delete this part. The rollout may be slowing for other reasons, e.g. finer grain expressions of entropy variations
- p. 14, Line 4, Not really a mistake, but needs to be accounted for
- p. 18, Line 3, I like this analogy but who among use remembers what a round house is?
- p. 20, Line -11 ? 10-<sup>12</sup>

Line 16, please recalculate

- p. 21. Last Line I suppose it is OK for Muons to use explanation marks, even in scientific papers
- p. 25. Last Paragraph Isn't the point that there are NOT sync'ing with variations elsewhere in the universe? Aren't these NVRT? If so consider rewording sentence
- p. 26. Last 6 Lines. This is repetitive in that you've already given this analogy; consider deleting
- p. 27. Last 3 Linea. What is the measurable process P(t) in this case?

<u>Conclusions</u>: I recommend publishing this paper because it adds actual observational data to corroborate their suggested working hypothesis concerning our Universe, which may well be a stunning replacement for the standard cosmological model. Their concept of Non-Varying-Rate-of-Time (NVRT) processes might substantially impact our basic understanding of Particle Physics.

# Detection and Determination of the Variation of the Speed of Time

## Robert M L Baker, Jr.,<sup>1</sup> Bonnie Sue Baker<sup>2</sup> and Fangyu Li<sup>3</sup>

<sup>1</sup>Gravwave LLC, USA, <u>drrobert@gravwave.com</u>

<sup>2</sup>Transportation Sciences Corporation, , USA, <u>bonniesuebaker@gmail.com</u>

<sup>3</sup> Department of Physics, Chongqing University, China, <u>fangyuli@cqu.edu.cn</u>

### Abstract

Steadily increasing time is involved in most scientific analyses. Like other dimensions in spacetime we suggest that there can be a variation rate of time's progress or speed of time in the time dimension. We study speed-of-time variation in three processes: muon decay, galaxy rotation (related to dark matter) and the separation speed of celestial objects as our Universe progresses (related to dark energy). Each of these processes will have an "observed value" of their time of completion  $P_o$  from an observation of the process at time  $t_1$  and an "expected value"  $P_e$  of that time at time  $t_2$ . Their difference is attributed to the variation of the speed of time. Our conclusion is that it is unnecessary to introduce dark matter or dark energy.

**Keywords:** Early Universe, High-Frequency Gravitational Waves, High-Frequency Relic Gravitational Waves, Primordial Gravitational Waves, Cosmology, speed of time, dark matter, dark energy

### 1. Introduction

We believe that although time, as a steadily increasing independent variable, is involved in almost all scientific analyses, time's rate of change (speed of time) and the variation of that speed should also be involved. We suggest that time, like the motion of objects moving in the three space dimensions, can increase or decrease at a variable rate. Similar to the hands of a watch moving fast or slow. This change in the speed of time could be almost trivially small or very large. In the standard cosmological model, the early universe was very smooth (homogeneous), but we suggest that since the beginng of our Universe entropy's evolution should be inhomogeneous, that is the rate of entropy increase cannot be uniform. Because the direction of the time arrow depends on the "direction" of entropy increase, the speed of time should also depend on the "speed" of entropy increase. In this case, if the entropy of the whole Universe has been increasing and entropy's speed is slowing down, then the speed of time is also slowing down! Here we apply the speed-of-time concept to three different physical processes: muon decay time, the rotational speed of the observable portions of a galaxy (related to dark matter) and the separation speed of celestial-objects as our Universe progresses (related to dark energy).

We also suggest that the detection of High-Frequency Gravitational Waves (HFGWs) is the essential observational tool for examining the speed-of-time concept:

1. Unlike the low- frequency gravitational waves (e.g., the gravitational waves generated by the merger of black holes or neutron stars) HFGWs are generated less than a nanosecond after the beginning of our Universe. We believe these primordial or relic HFGWs were generated by processes occurring when the speed of time in our early Universe was extremely fast.

- 2. Today almost all mainstream cosmological inflation models expect that the upper limit of the frequencies of primordial HFGWs should be GHz or higher. This means that the period of the primordial HFGWs is about 10<sup>-9</sup> seconds or less. That time may be about the time necessary to complete an oscillation or essentially the time to complete some activity or process in our early Universe.
- 3. We contend that primordial or relic HFGWs were propagated before our Universe became transparent to electromagnetic radiation. If such primordial HFGWs can be detected by the HFGW detector, discussed in connection with our analyses of Muon decay, then their observations may not only contain information on the speed of time, but information, gained by means of the analyses of the HFGW frequency spectrum produced by the processes themselves.
- 4. In the future detection of primordial high-frequency gravitational waves, it seems necessary to distinguish what is the increase of the wavelength of the primordial gravitational waves due to the possible expansion of the Universe (i.e., the decrease of the frequency), and what is the decrease of the frequency due to the decrease of the speed of time. This determination may not only be a challenge, but also an important opportunity in the study of cosmology

We will also discuss processes that do not depend internally on the three space dimensions and are independent of the time-varying flow of time in our Universe. We call them Non-Varying-Rate-of-Time (NVRT) processes and suggest muon decay as an example of a NVRT process.

Most processes depend upon various parameters and variables, such as *a*, *b*, *c*... and time, but here we single out time as the variable of interest. We propose that the best way to determine the speed of time is to compare the same physical process at two different times. Each process, P, will have an "observed value" of the process' time of completion, P<sub>0</sub>, from an observation of the process at time  $t_1$  and an "expected value" of  $P_e$  as the process time is expected to be at another time  $t_2$ . Time t<sub>2</sub> is usually considered in this discussion to be a time in the past when the photons left the process *P*. Or in the case of muon decay, when the process time,  $P_0$  was obtained and recorded in the past at a time t<sub>1</sub>. If time is not progressing steadily and uniformly, then we attribute any variation of the expected Process  $P_e(t_2)$  time from the Process time we actually observe or actually record,  $P_o(t_1)$ , to a variation of the speed of time. The fundamental equation relating  $P_o(t_1)$  and  $P_e(t_2)$  to determine the variation of the speed of time,  $V_{st}$ , is:

$$V_{st} = [P_o(t_1) - P_e(t_2)] / (t_1 - t_2).$$
(1)

If the observed time for a single cycle or for the completion of a Process,  $P_o$ , is exactly the same as the expected time for such a process,  $P_e$ , then time running smoothly with no variation, that is the Variation of the Speed of time is zero.

The Processes of interest and our expectations for them are:

1. The expected duration of muon decay at  $t_2$ ,  $P_e(t_2)$ , is equal to the last measured value of muon decay time in picoseconds, at  $t_1$ .

2. The inverse of the expected speed of a portion of the visible disk of a galaxy at  $t_2$ ,  $P_e(t_2)$ , in seconds as based upon conventional Astrodynamics [1-2]

3. The expected value of the speed of separation of a celestial object at  $t_2$ ,  $P_e(t_2)$ , is established by a "proposed" expansion theory of our Universe, here taken to be that the separation speed should be the same everywhere in our Universe (also that the Hubble "constant" is approximately 70 km/s per Mpc or 2 ×10<sup>-18</sup> [m/s per meter] or approximately 1/5×10<sup>17</sup> seconds) therefore we express the expected cosmic object's speed in fractions of the Hubble "constant" in seconds, to be equal everywhere in our Universe.

### 2. Muon Decay Time to Measure the Variation of the Speed of Time

The most accurate time measurements of Process time in a laboratory on Earth was found to be the decay time of Muon's as measured by atomic or nuclear clocks. Muons are produced when cosmic rays strike atomic nuclei of molecules in the air and quickly decay over a fixed time interval. Muons can also be produced in a two-step process at large research facilities. High energy protons (>500 MeV) generated by a particle accelerator collide into a carbon or beryllium target and generate Muons.

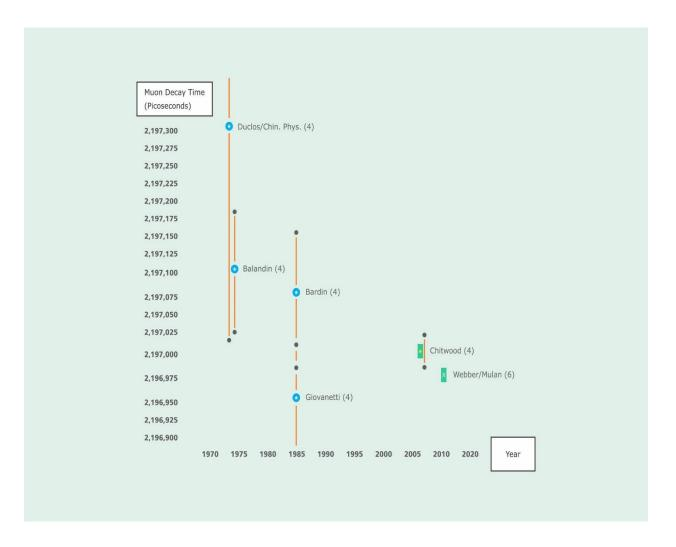
The earliest measurement of muon decay time that we found was made in 1946 of 2,330,000 ps [3]. A more accurate measurement of muon-decay time found was 2,202,000 picoseconds (ps) by Eckhause, et al. in 1963 as part of the Olive, Particle Data Group [4] findings. The most accurate muon-decay time found was made by Webber and a group called the *MuLan Collaboration* in 2011 of 2,196,980 ps [5].

After further search of the literature a mysterious trend appeared: the duration of muon decay, which should be a constant, appears to shorten gradually, perhaps irregularly (including pauses and acceleration or lengthening), from 1946 to 2017 from very roughly 2.330 microseconds (1946) to very roughly 2.202 microseconds (1962 -1963) by Lindy [6] and could be a basis for the detection and determination of the variation of the speed of time in laboratories on Earth, that is if it is found that the shortening of muon decay time continues to be observed.

All of these observable data are exhibited in Table 1 and graphed in Fig. 1.

Date of	Apparent	Estimated	Muons at Rest or in	Reference
Measure	Muon Decay	Error	high-speed Cosmic-	
ment	Time	(Picoseconds)	ray generated	
	(Picoseconds)		Motion?	
1946.0	2,330,000	$\pm 150,000$	At Rest	Conversi, Pancini,
				Piccioni [3]
1962.0	2,203,000	±4,000	At Rest	Lindy [6]
1963.0	2,202,000	±3,000	At Rest	Eckhause, et al. [4]
1973.0	2,19 <u>7,300</u>	±300	At Rest	Duclos in Olive.[4]
1974.0	2,19 <u>7,110</u>	$\pm 80$	At Rest	Balandin in Olive.[4]
1984.0	2,19 <u>6,950</u>	$\pm 60$	At Rest	Giovanetti in Olive.[4]
1984.0	2,19 <u>7,078</u>	±73	At Rest	Bardin in Olive.[4]
2007.0	2,19 <u>7,013</u>	±21	At Rest	Chitwood in Olive.[4]
2008.0	2,19 <u>7,083</u>	±32	At Rest	Barczyk in Olive.[4]
2008.5	2,19 <u>7,030</u>	± 40	At Rest	Coan & Ye in Olive [4]
2009.5	2,196,980.3	±2.2	At Rest	Webber/MuLan [5]
2013.0	2,19 <u>6,980.</u> 3	±2	At Rest; a copy of	Tischchenko [7]
			2009.5 measurement	
$2015.0^2$	2,110,000	±70,000	Fast, Cosmic Ray	Barazandeh [8)}
$2015.0^2$	2,165,000	±403,000	Fast, Cosmic Ray	Barazandeh [8]
2016.0	2,078,000	±11,000	At Rest	Physics OpenLab [9]
2017.0	2,080,000	± 11,000	At Rest	Adams [10]

Table 1. Review of Length of Apparent Muon Decay Time versus Time.



### Figure. 1. Data from Table 1 and Fig. 1a, page 63 of [1]).

The 1946 *Conversi*, et al. measurement's estimated error was so large as to be eliminated, except as Clive Woods suggested,"... that if outliers were eliminated, then any possible trend might be masked." Therefore, if we include the 1946 *Conversi*, et al. measurement, we take the decay-time difference between both outliers, with  $P_{e} = 2,330,000$  ps (we expect it to be exactly as measured most recently) and  $P_0 = 2,080,000$  ps (most recent 2017 measurement) over the time interval of  $t_2$   $-t_1 = 2017 - 1946 = 71$  years, then the variation of the speed of time from Eq. (1) would be

$$(2,080,000 - 2,330,000)/71 = -3,521$$
 ps/year. (1a)

If the outliers are eliminated and only the more accurate MuLan data utilize, then  $P_e = 2,197,013$  ps [4] and  $P_o = 2,196,980.3$  ps [5] over the time interval of  $t_2 - t_1 = 2009.5 - 2007 = 2.5$  years, then the variation of the speed of time from Eq. (1) would be

$$(2,196,980.3 - 2,197,013) / 2.5 = -13 \text{ ps/year.}$$
 (1b)

In any event, the Table 1 exhibits most of the more accurate muon-decay times found and their estimated error. We recognize that the slowdown of clocks in ps per year, probably itself decreases

or increases as time increases. Therefore, there may have been an actual "accelerated or decelerated slowdown" after the beginning of our Universe! However prior to this analysis, there was no a priori observational data of muon-decay time analyzed to indicate with certainty either a constant or a varying slowdown or speedup of the rate of time.

Under the supposition or working hypothesis that the aforementioned decrease in muon-decay time shortens as time increases, an interesting conjecture immerges: that the muon-decay process operates with a different "clock" or change in the speed of time, compared with the clock with which the rest of our Universe operates! Is there a possibility that muon decay has a clock that runs without variation at a fast or slower pace as time progresses? Under this assumption or working hypothesis the rate of slowdown of the time in our Universe is computed to be very roughly (not enough data to support a valid estimate of error) of between very approximately -13 ps per year (or  $-4.1 \times 10^{-19}$  s/s) and -3,500 ps per year (or  $-1.1 \times 10^{-16}$  s/s) during the 71 year period between 1946 and 2017. Since we have no other muon-decay times to analyze, we will make the provisional assumption that the muon-decay rate of time change in our Universe does not remain a constant, but becomes smaller as the time in our Universe increases! There are  $2.2 \times 10^9$  seconds in 71 years so the rate of the assumed rate of change is  $([3,500 - 13] \times 10^{-12} \text{ seconds})/2.2 \times 10^9$ seconds = -  $1.6 \times 10^{-19}$  s/s. Therefore in this case, with the 71 years centered about 1981, or approximately  $4.32 \times 10^{17}$  seconds since the beginning of our Universe. These slowdowns per second over 71 years are very approximate and call for more Muon-decay measurements having higher accuracy as well as more data on muon-decay-time found from other past times.

Figure 2 is a Notional plot of the change in the speed of time variation as a function of the time since the "Big Bang" or "Big Rollout" taken from Fig. 3 of [11]. It is only schematic and not intended for detailed analyses. The substantial increase in the speed of time value in the Notional and schematic graph of Fig. 2, a nanosecond or less after the beginning of our Universe, is based upon our Rollout Theory of the beginning of our Universe and the high speed of time near the beginng of our Universe proposed by Baker [12] The detection of High-Frequency Gravitational Waves (HFGWs) generated less than a nanosecond after the beginning of our Universe would provide the most important fundamental data for the formulation of a theory on the variation of the speed of time! The specific data points on the very approximate curve, quite close in time to our Universe's beginning would be disclosed by a study of the HFGWs emanating from the early Universe. Such a study could be obtained through utilization of the effect found by Li [13] and the Li-Baker HFGW Detector [4] as well as the analysis of the sensitivity and utilization of that Detector [15-17].

We assert that the Rollout Theory for our Universe [12] is simpler than some portions of the conventional Theory for the Big Bang: such as "...that the nascent Universe passed through a phase of exponential expansion soon after the Big Bang, driven by a positive vacuum energy density" (see Fig. 1 of [12]). Whereas the proposed Rollout Theory depends upon the simple concept that our Universe is similar to an ordinary clock or wristwatch that is slowing down as it ages, therefore by Occam's razor the Rollout Theory is preferable.

Although it would not affect the correctness of the theorized Theory of our Universe [12], more accurate measurements of muon decay time are needed.in order to actually calculate an accurate local variation of the speed of time on Earth or indicate that muon decay time does not change with time and does not have its own "clock." The speed of time and/or the speed of time's variation

may well depend upon "where" one measures the variation on the fabric of spacetime and/or the local mass distribution of matter or some other feature of our Universe! There may be a number of alternatives to this slowing-of -time analysis, but since time slowing in our Universe has some bearing on two other processes to be considered in this study, we will continue with it.

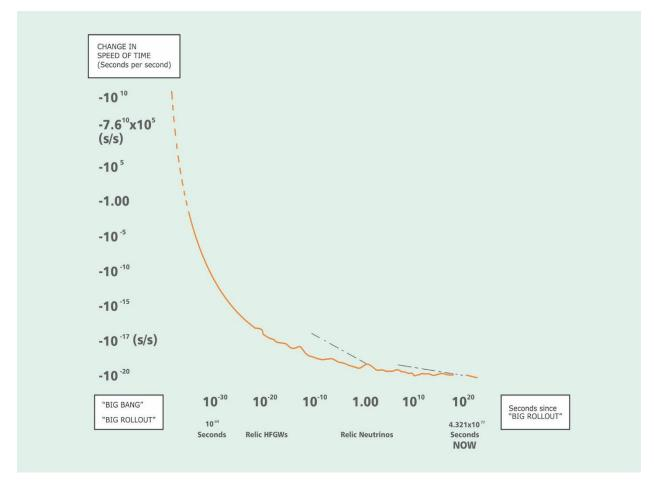



Figure 2. Notional graph from Fig. 3 of [11]of the change-of-speed-of-time variation with today's time dimension. The Figure is only a schematic and not intended for detailed analyses. Notice different slopes (tangents) and irregularities and the current time rate of about  $10^{-17}$  seconds per second between  $10^{-15}$  and  $10^{-20}$  seconds per second shown by the expanded graduation scale on the ordinate near the "BIG BANG" or "BIG ROLLOUT".

# **3.** Rotational Speed of a Portion of the Visible Disk of a Galaxy to Measure the Variation of the Speed of Time

If the rate of time was greater in the past (these observations come from photons produced by galaxies millions or billions of years ago), then galaxies would **appear** to us today, with our slower clocks, to be rotating faster just as a watch in the past, if seen today, would appear to be moving its hands faster than our slower clocks as seen today as in Fig. 3.

Galaxies APPEAR to rotate faster in the past if time was moving faster then. Astronomers have attributed this to a lot more mass or matter in them that holds them together so they can rotate fast and not pull apart. They call it "Dark Matter"



### Figure. 3, Rotational rate of galaxies.

As discussed on pages 71-72 of [11] the galaxies do not rotate like a solid top. Rather the galactic stellar material rotates at different rates depending primarily upon their radial distance from the galaxy's center. In Fig. 4 the grey dashed line exhibits the magnitude of the vector velocity in kilometers per second of stars in the galactic disk. It is obtained by Astrodynamic analyses [1-2] various galactic stars as a function of their radial distance in light years. The observed speed from the portion of the visible disk of a galaxy as measured from the Doppler Effect utilizing spectral data is shown by the solid white curve in Fig. 4.

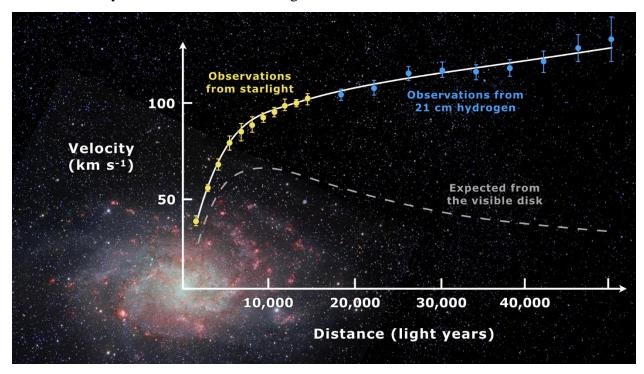


Figure. 4. Typical galactic velocity curves. The upper-solid white-line curve is the observational data from galactic starlight and radio-astronomy spectral analysis of the observed speed of galactic portions at various radial distances out from the galactic center of a typical galaxy such as Messier 33. The lower dashed-grey-line (speed) curves exhibit the expected speed, at the same radial distances, utilizing Astrodynamics [1 - 2].

Under our working hypothesis, if time is running faster in the vicinity of a galaxy, then the situation would appear that the spectral lines from the stars in the disk of the galaxy are shifted to the bluer (higher frequency) end of their spectra and an observable part of a galaxy appears to rotate faster than the observable part of a galaxy actually is rotating! This effect brings the observed and calculated curves closer together. But no "dark matter" is required!

Consider the observational data for the galaxy, Messier 33, about 2.73 million light years away from the Earth as shown graphically in Fig. 4. We will extract approximate values of the pertinent data from measurements of the drawing. This galaxy is about the same distance from the beginning of our Universe as is the Earth. Consider a Doppler speed observation,  $P_{o}$ , of the luminous matter that shows the observed (by Doppler spectral analyses) tangential speed of "rotation" of a portion of the arms of the galaxy to be about 100 km/s at about 10,000 light years distant from the center of that galaxy. We will initially consider that distance from the galactic center for calculation since this observable part of a galaxy is moving at the maximum speed of galactic material approximately shown in Fig. 4. The circumference of the assumed circular orbit of a galactic star at this 10,000 light year distance or  $9.46 \times 10^{16}$  km radius, is  $2\pi \times 9.46 \times 10^{16}$  km =  $5.94 \times 10^{17}$ km. Therefore as observed, this requires  $5.94 \times 10^{17}$  km / (100 km/s) =  $5.94 \times 10^{15}$  seconds to complete one revolution or one orbital period of a star's circular orbit. The calculated and expected tangential speed, derived by applying conventional gravitational or Astrodynamic theory, is  $(65/100) \times 5.94 \times 10^{15} = 3.86 \times 10^{15}$  seconds to complete one revolution or one orbital period. In order to compute Eq. (1), we insert the difference between these two times and divide by the number of years for the photons to reach the Earth,  $(t_1 - t_2) = -2.73 \times 10^6$  years. Therefore the speed of time change at this position on the galaxy is  $(5.94 \times 10^{15} - 3.86 \times 10^{15}) / 2.73 \times 10^{6} = 6.52 \times 10^{8}$ seconds per year! Compared to muon-decay computed speed of time on the Earth, this is extremely large. Furthermore, from Fig. 4, the speed of time would appear to increase even more out nearer the edge of the Messier 33 galaxy! As will be discussed, due to an increase in the speed of time in the past, there is an over estimate of the speed of the galactic stars. That is, like the higher speed of the hands of a watch in Fig. 3 operating in a higher speed-of-time environment, the frequency of the stellar spectra appears higher and the stellar spectrum moves mistakenly more to the blue, higher frequency end. Therefore in Fig. 4, the upper solid line of observed Doppler-Effect observations could in actuality be much closer, but probably not overlap the lower estimated value of galactic rotational speed based upon conventional gravitational or Astrodynamic theory.

We must realize however, that the assumption of circular orbits for the observed stars is incorrect! We have no good information about how those orbits really are shaped. A far more fundamental concern is that "speed" is a scalar and not dependent on the trajectory of the speeding object. An analogy is that a 4-minute-mile Track Runner's speed at a given point is not measured by "distance per mile run per second" or for a marathon runner not measured by "26.2 miles per second" or for a galactic star not measured by "orbital period per second."! No, it is actually based upon the inverse of the time to move a given reference distance. In the MKS system that reference distance

is a meter and that reference time is a second. Therefore, the P<sub>0</sub> observed process time shown in Fig. 4 is approximately 1/100 km/second or 0.000,01 seconds "per meter" and the P<sub>e</sub> expected process time also roughly measured from Fig. 4 is approximately 1/64 km/second or 0.000, 0156 seconds "per meter". Therefore, from Eq. (1)

 $(0.000, 010 - 0.000, 0156) / 2.73 \times 10^{6} = -2.05 \times 10^{-12}$  seconds per year = -2.05 ps/year. (1c)

A big difference from the orbital-period approach, but probably within the possible error of the relatively nearby Earth's muon decay speed–of-time determination of - 13 ps/year! Also this rate of time determined by spectral analyses is probably underestimated because of time dilation plus gravitational potential!

The significant departure of the observed speed of galactic portions from the expected speed in Fig. 4 is important. The expected speed is based upon orbital analyses. The motion of the stars in a galaxy are considered to be an n-body problem discussed, for example, in Section 2.1 of (2). There exist no general analytical solutions for n > 2, therefore *General Perturbations* do not apply and one must utilize *Special Perturbations* or numerical integration as discussed in Chapter 3 and Appendix D of (2). Presumably such techniques were employed in the generation of the expected curve in Fig. 4. The observed curve in Fig. 4 involves the variation of the speed of time. We consider that curve at about a 40,000 light year radial distance. Therefore, the  $P_0$  observed process time shown in Fig. 4 is very approximately 1/120 km/second or 0.000,008,3 seconds "per meter" and the  $P_e$  expected process time also roughly measured from Fig. 4 is very approximately 1/40 km/second or roughly 0.000, 025 seconds "per meter". Therefore, from Eq. (1)

 $(0.000, 008, 3 - 0.000, 025) / 2.73 \times 10^{6} = -6.12 \times 10^{-12}$  seconds per year = -6.12 ps/year. (1d)

Also probably within the uncertainty of the nearby Earth's muon decay-speed-of-time value. However, recall that possibly the variation of the speed of time may also be dependent on the density of surrounding matter of the galaxy or other characteristics of the nearby features of spacetime. Like calculations based upon other observational data, this apparent increase the speed of time must be taken into account in any comprehensive Theory developed for the change in the speed of time in our Universe. As has been pointed out, so far there is no a priori means to establish the speed of time. Let the observational data be our guide to a Theory of Time!

### 4. Separation Speed of Celestial Objects to Measure the Speed of Time

The Hubble Space Telescope (HST) observations of the stellar-object-separation speed of very distant supernovae showed that, a long time ago (billions of years ago), the universe was actually expanding more slowly than today. So the expansion of the universe apparently has not been slowing due to gravity, as it should! The expansion has apparently been accelerating! No one expected this since gravity should be slowing speeds down. No one knew how to explain the situation except to invent some invisible "dark energy" caused acceleration. So far no one has been able to detect this dark energy– truly a mystery! But wait! How is the speed of these very distant celestial objects' relative to our Earth measured? Again, like the speeds of portions of a galaxy, the speed is measured by the Doppler Effect!

According to our working hypothesis, the speed of time was greater in the past. Since we can only see stars as they were in the past, we suggest that speed of time was greater in the vicinity of those stars we observe and greater and greater the farther away they are (their photons taking longer to reach us). The situation is just like viewing a scene with a variable-rate movie projector. In an old movie projection suppose the film was moving faster through the movie projector than usual, like the time moving faster. The situation is that the people on the movie scene appeared to be moving fast, but their actual speed was the same, usual speed! In order to illustrate this point, let's consider another situation: From an observatory here, violin strings in a billions of light-year distant place with time running fast, would appear to vibrate faster and, if it were possible to hear the violin, then the violin's pitch would appear to be higher (like a spectrum showing a higher frequency and being more blue and less red). However, inside that billions of light-years away concert hall the violin strings would not appear to vibrate faster and violin's pitch would be unchanged! In fine, as we have just discussed, if time is running faster in a receding star's vicinity, then the reddening of stars will appear to be less since their spectra appears to move toward the bluer, higher frequency end and diminishes the observed Doppler-Effect-determined speed (as already noted, time dilation and gravitational potential have the opposite, i.e., cause a more reddening, effect). The situation would seem to a casual observer that the higher speed of time in the past would make the receding speed of celestial objects increased or seem faster. This is not the case, the receding speed appears decreased as measured with a Doppler-measurement due to increased speed of time! That is, due to an increased speed of time, the star's receding speed is actually larger than the spectral, Dopplerdetermined, receding speed shows! We will now explain in more detail this situation by the following story: A scientist sits in a train station and requests the station manager to tell him how fast the trains are moving when a receding train reaches a mile-away point. Like the recessional speeds of celestial objects, the scientist only considers the recessional speed of the trains. The first train to pass is going at a 30 mph, recessional speed at the mile-away point down the track. The scientist notes in his log book that the receding train's-whistles frequency drops a little from the whistle's normal frequency at the one-mile distance point. Of course this frequency drop seems reasonable, since the whistle's sound waves are stretched out a little as the train recedes. The second train to pass is moving at 60 mph and the receding train's whistles frequency drops at the mile down-track point even more since the sound waves are stretched out even more by the rapidly receding train's whistle. The scientist records the whistle frequencies in his log of train-whistle frequencies for train receding at different speeds. He observes that receding train Whistle's frequencies drop more for faster receding trains since the sound waves are even more stretched out. The next day another train passes and the scientist wants to test out his work. The scientist tells the station manager that according to his log he expected that, from the frequency of the whistle, the currently receding train is going 30 mph. "No" says the station manager "... from my actual observations the train is moving at 60 mph mile at the down the track point from you." The scientist exclaims "But the sound waves are not stretched out as much and their frequency is not low enough for 60 mph". The station manager states that the actual pitch or frequency of this train's whistle had been changed by the Mechanics last night to a much higher frequency so the sound waves seem stretched out like a 30 mph train! In the case of a receding stellar object, the increase in frequency is not accomplished by the Mechanics' whistle-increase modification, but by the increased speed of time increasing the stellar objects apparent frequency! Or in the other by the story, like the violin sound's apparent increased frequency when heard from a distance.

The apparent increase in recessional speed (acceleration) between the Cosmic Microwave Background (CMB) very near the beginning of our Universe (at about 380,000 "years" after our

Universes' beginning), of  $6.75 \pm 0.05 \times 10^4$  m/s per Mpc [18] and [19] to those of the Cepheid Variables ( at about 163,000 light years distant, of  $7.4 \pm 1.5 \times 10^4$  m/s per Mpc (Table 5 of [18] ) ) is simply due to the possibly high speed of time back at the time of the CMB. The Dopplerdetermined speed would be less than the true higher recessional CMB speed (producing a deceleration when compared to the Cepheid Variables speed) and agrees with a slowing due to gravity! No dark energy need be assumed!

The Hubble constant, H<sub>0</sub>, is approximately H<sub>0</sub> =70 [km/sec/Mpc]. But can be expressed as the inverse of the time, *T*, in seconds for a celestial object to move an Mpc or  $(3.09 \times 10^{22} \text{ [m/Mpc]})/(70,000 \text{ [m/sec]}) = 4.4 \times 10^{17} \text{ [seconds]}.$ 

For calculations of the Process times, T, of celestial objects given their speeds of recession, we utilize the equation

$$T = 4.4 \times 10^{17} \times (S/70)$$
 (seconds) (2)

where S is the recessional speed of the celestial object in [km/sec/Mpc].

The CMB has a Speed, S of 74 [km/sec/Mpc]. Therefore Time,  $T = 4.4 \times 10^{17} \times (74/70) = 4.65 \times 10^{17}$  seconds for celestial objects, such as the CMB fairly near the beginning of our Universe, to separate a "given distance" of a Megaparsec. Under a "popular" Theory of our Universe (not however, proposed in [12]) that the separation speed of objects in our Universe should remain a constant, this number of seconds would be expected everywhere in our Universe, therefore  $P_e = 4.65 \times 10^{17}$  seconds.

Likewise for the more nearby Large Magellanic Cloud Cepheid's, which have an observed speed,. S, of 67.5 [km/sec/Mpc] Time,  $T = 4.4 \times 10^{17} \times (67.5/70) = 4.24 \times 10^{17}$  seconds = P<sub>0</sub>. Of course, the reference or "given distance" is huge as is the time interval between observations of the separation speed of these celestial objects in our Universe. An alternative approach would be to define the "given distance" as simply the MKS meter as was utilized for the galactic measurements. Of course a kilometer could also have been chosen as the "given distance", so the choice is rather arbitrary. In the case of the galactic star's measurement, a galactic star's orbital period was not a valid, constant or unique "given distance", therefore the meter was selected as the reference or "given distance." In the case of the separation speed of celestial objects the Megaparsec in meters is a definitive unit of distance in MKS units and the same for all celestial objects under consideration. Also the assumption of a constant speed of recession is simply a popular concept and not involved in the working hypothesis Theory [12]. Therefore these calculations should be considered to be extremely provisional and needs to be examined very carefully!

Other "given distances" or "expected times " values for  $P_e$  might in future be realized better utilizing, Fast Radio Bursts (FRBs), Soft Gamma ray Repeaters SGRs, pulsars, double star orbits, etc. If these measurements disclose that their frequency or periodicity increase slightly as they or their sources are measured to be further and further from our Earth, that is older and older, then their measurements might provide good, more detailed data on our Universes' variation of the speed of time.

From Eq. 1, the variation of the speed of time between the CMB and the Large Magellanic Clouds, in which there are about 13 billion or  $1.3 \times 10^{10}$  years between these observations or  $(t_1-t_2) = 1.3 \times 10^{10}$  years is:

$$[P_o(t_1) - P_e(t_2)] / (t_1 - t_2) = [4.24 \times 10^{17} \text{ seconds} - 4.65 \times 10^{17} \text{ seconds}] / 1.3 \times 10^{10} \text{ years}$$
  
= - 3.15 × 10<sup>6</sup> seconds per year, (1e)

=  $-3.15 \times 10^{18}$  ps per year or about -0.1 s/s. Therefore over hundred trillion or more times larger compared to the muon-decay-time derived variation of the speed of time of -13 ps per year to -3,500 ps per year values. This CMB value is extremely large and subject to considerable scrutiny but is still in keeping with our working hypothesis [12] that the speed of time was far greater in the distant past near the beginng of our Universe than today! Essentially both time and the space-dimension of our Universe commence expanding at the speed of light according to [12].

The CMB is close to the beginng of our Universe, nevertheless the CMB is not close enough to be particularly useful in developing a Theory for the variation of the speed of time. For that we require information from the HFGWs created at least a nanosecond nearer in time to the beginning of our Universe. What really happens at the "point" where time and space commence must await the analysis of the HFGW spectrum of the early Universe. But recall that the variation of the speed of time after that commencement "point" may well also depend upon "where" one measures the variation of time on the fabric of spacetime, the local mass distribution of matter or some other feature of our Universe!

#### 5. Muon-Decay Time Revisited and Non-Varying Rate of-Time (NVRT) Processes

Is there something more fundamental going on concerning muon-decay time? Not just "muon decay operates with a different 'clock' or time than the clock the rest of us and our Universe uses." As discussed in Section 4 of [20], perhaps muon-decay time is a different kind of process. Let us explain the situation with another story: We will utilize the fictitious tale of a tribe called the "Muons" who originated billions of years ago near the beginning of time and exist even today. The Muons all have the unique capability to consistently run a mile in exactly four minutes. Recently a Muon runner came to my mile-long track. She asked if she could borrow my watch since she had misplaced hers. I agreed and handed over my watch with the admonition that my watch only showed the correct speed of time in my location at this specific local time. She looked at the watch and exclaimed: "…it is absolutely identical to the watch that I and my entire Muon tribe had used for billions of years ... my watches' rate of time is exactly the same, not too fast and not too slow, as the watch I had always had and lost!" If there is one thing these Muons know about, it is time!

The Muon runner ran my mile-long track and at the track's end, while looking at her "new" watch, she exclaimed "Perfect! My wristwatch shows exactly four minutes!" She told me that the Muons could not actually "see" the track – as a matter of fact, they could not judge or "see" any distance! "We Muons cannot recognize or even coprehend the three dimensions of space – we only recognize the time dimension." Also she stated that I should be careful using the wriswatch that I replaced the one I had given her. "Perhaps your replacement wristwatch was not perfect!" She

said."After looking at your replacement wristwatch I discovered it is flawed in that it seems to slowdown with time, whereas the one you gave does not!"

What else does this story apply to? Let us suppose that, say, Nucleosynthesis is similar to muon decay and is a Non-Varying Rate of-Time (NVRT) Process and marches to the Nucleosynthesis own drum as it were. We make the very provisional assumption that there is no actual motion of the nuclei in space; that these high-energy collisions among nucleons only occur with a certain process-duration time just like muon decay! If we were able to observe this Nucleosynthesis process in operation today, then the process like muon decay would appear to take less and less time to be completed as our Universe's time slows down as measured by a Timer's stopwatch. Like the 4-minute-mile Muon runner, whose inherent "wristwatch time" seems moving faster than the current Universe time of a Timer. She stops her mile run before the Timer's stopwatch of today reaches the 4-minute point. Therefore, the Timer believes that she has run for a shorter time to complete the mile run (that is, to complete her "process")! In a sense we are observing compressed time from a vantage point of uncompressed time. So as we might observe Nucleosynthesis from afar through our telescopes today, the process of muon decay! If that does not occur, then Nucleosynthesis is not a NVRT process otherwise the process is a NVRT process!

There may be other transient processes or subsystems that involve one or more quantummechanical sub-reactions, some well understood and some not well understood, that in total comprise a complete, possibly multiple-step process having a well-defined beginning and end . This is the proposition:

Proposition (page 65 of [11]) that some complex processes or sub systems are "marching" to their own intrinsic" time" or timeframe that is independent of the flow of "time" in our Universe. (We call them Non-Varying Rate of-Time (NVRT) Processes.)

That is, besides muon decay there may be other such process that we define as the Non-Varying Rate of-Time (NVRT) Processes. Such processes do not "go with flow" of time slowing in our Universe. Such NVRT processes, according to our working hypothesis, may include those that generate Big-Bang Nucleosynthesis (BBNs) generation of Oh My God (OMG) very high-speed particles, Fast Radio Bursts (FRBs), Soft Gamma ray Repeaters SGRs (the latter two possibly from Magnetars) and perhaps weak nuclear reactions of proton-proton chain (affecting stellar luminosity but far more likely not to be NVRT processes since they probably are "space-coordinate" dependent in their operation). We will concentrate the following analyses on muon decay since we have studied that process in some detail. By the way, galactic motion, black-hole mergers, Nova and other more extensive in motion in the three space coordinates and less quantum-mechanical in operation are not NVRT processes. Unlike the hypothetical Muon runners they recognize the three space dimensions. Also their time varies as time mainly does in our Universe – they "go with the flow!"

It is important to understand that the Non-Varying Rate of-Time (NVRT) Processes working hypothesis or concept is not directly related to the Rollout of the Universe Theory [12], multiuniverses, special or general relativity, hyperspace, parallel universes, etc. the NVRT process is a very new and different concept!

Let us continue the discussion by using a standard muon-decay illustration as shown in Fig. 5.

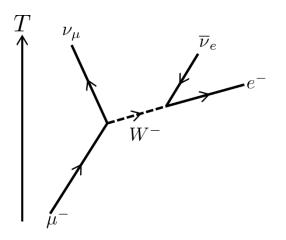
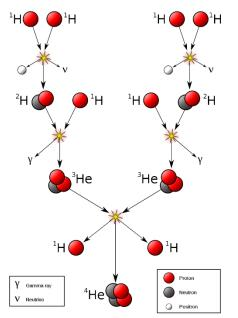


Figure 5. Standard diagram of muon decay.

The very most important property of this standard diagram of muon decay shown in Fig. 5, is that there is only one dimension involved: T or time. No space dimensions at all! We contrast this with the standard diagram of proton-proton chain reaction, which generates stellar luminosity, shown in Fig. 6,



### Figure 6. Standard diagram of proton-proton chain reaction.

In this case an "alarm clock" that signals the beginning (when the alarm clock is set off by an experience e.g., a collision with a cosmic ray) and simply signals the end of the muon decay process when the alarm clock "rings"! Hydrogen and helium atoms move and physically collide with each other. They actually move through the dimensions of space! The idea is that *NVRT* processes, such as muon decay, are in a sense not actually a part of the spacetime continuum!

Specifically, they have their own clock, that alarm clock time interval is completely independent of where in space the collision occurs or especially any "space change" in the Muon's decay process during that process!

Do the Non-Variable Time Rate (NVRT) processes, like muon decay processes, relate to processes such as production of new elements and those that are involved in the mysterious core-collapse of supernova [21] happening billions of years ago? If such is the case, then we may have another mysteries solved!

### 6. Conclusions

An equation is presented involving the observed time for a process to be completed and the expected time for the process to be completed. The difference between these two times is attributed to a change in the speed of time. For the Process of muon decay the speed of time is found to decrease at the rate of between -13 picoseconds, ps, per year and -3.521 ps/year at about the date of 1981on Earth. Although it would not affect the correctness of the theorized Theory of our Universe [12], more accurate measurements of muon decay time are needed in order to actually calculate an accurate local speed of time on Earth or indicate that muon decay time does not change with time and is not a NVRT process. For a galaxy, such as Messier 33, the variation of the speed of time appears there to be -2.05 ps/year to - 6.12 ps/year (at the galaxies" outskirts) as a very provisional determination. However this speed of time for Messier 33 may actually be caused by some unknown effect related to the speed of time possibly caused by local high density of galactic matter or some other effect. However, no dark matter need be assumed. From the speed of separation of celestial object as our Universe progresses, we find that in the time between the observations of the receding speeds of the CMB and the Large Magellanic Cloud Cepheid's of approximately thirteen billion year, there is a speed of time change of  $-3.15 \times 10^{18}$  ps per year or about -0.1 s/s. This calculation is in keeping with the theorized very much higher speed of time in the past of the CMB near the beginning of our Universe, predicted by [12] and the much slower speed of time in our current observations of the relatively nearby (in time and distance) Large Magellanic Cloud Cepheid speed. There is no acceleration of the speeds of these celestial objects speed of separation. Those separation speeds are decreasing as usually predicted by gravity and by using our speed-of-time theory, so that dark energy is not required!

Other determinations of the variation of the speed of time might be by utilizing the Processes involving Fast Radio Bursts (FRBs), Soft Gamma ray Repeaters (SGRs), pulsars, double star orbital periods, etc.; of course only if these measurements are precise enough to disclose that their frequencies or rates appear to increase slightly as they or their sources are measured to be further and further from our Earth.

Other possible indicators of the variation in the speed of time might be found in meteoritic composition and galactic-formation observations. The research by Turner, et al. [22] found time differences in meteoritic-composition analyses that might relate to the speed of time: They found "... that the fluid-mobile uranium ion  $U^{64}$  moved within the past few 100,000 years. ... This time

scale is less than the cosmic-ray exposure age... when they were ejected into space. Fluid flow occurred after melting of ice" by impact heating (ablation) or solar heating. Or possibly, the effect was the result of the change in the speed of time right after the Earth was formed and today. The process here is the melting of the ice, the time it would be expected to occur and the time when it actually occurred.

With regard to galactic data to be utilized to compute the speed of time; in Section **3** we have computed the difference between the velocity curves in Fig. 4 of the nearby Messier 33 galaxy would lead to a speed of time between about -2 and -6 ps/year. However, galaxies closer to the beginng of our Universe might also lead to estimates of the speed of time. As summarized by Wardlow [23] "... key features of a mature galaxy arose more rapidly than has been thought." Lelli, et al. [24] state "We conclude that massive bulges and regularly rotating disks can form more rapidly in the early Universe than predicted by of galaxy formation." Therefore the speed of time may be roughly computed by differencing the expected time and the observed time that features of galaxy formation appear.

We concluded with a study of Processes like muon decay, which may operate with a "different clock," a clock that does not participate in the variation in the speed of time that the rest of our Universe does—we call these Processes Non-Varying Rate of Time or NVRT processes.

The speed of time and/or the speed of time's variation may well depend upon "where" one measures the variation on the fabric of spacetime and/or the local mass distribution of matter or some other feature of our Universe.

In order to establish a Theory for the origin and variation of the speed of time, we conclude that HFGW detection is required to understand the activity of Processes at a nanosecond or less after the beginning of our Universe [16]. We contend that primordial or relic HFGWs were propagated before our Universe became transparent to electromagnetic radiation. If such primordial HFGWs can be detected by the Li-Baker HFGW detector, discussed in connection with our analyses of Muon decay., then their observations may not only contain information on the speed of time, but information, gained by means of the analyses of their frequency spectrum, concerning the processes themselves

### **REFERENCES AND NOTES**

1. S. Herrick, Astrodynamics: Orbit determination, Space Navigation, Celestial Mechanics, Volumes 1 and 2 (Van Nostrand, Princeton, New Jersey, 1971).

2. R. M L Baker, Jr, Astrodynamics: Applications and Advanced Topics, (Academic Press, New York, 1967).

3. M. Conversi, O., Piccioni, E. Pancini, Pions and Muons Conversi, Pancini, Piccioni (CPP) experiment. Slide 10. http://www.mi.infn.it/~neri/HomePage/ Teaching files/Esperimento\_CPP.pdf. (1946).

4. K. A. Olive, Particle Data Group, Chinese Phys. C 38 (9), 648ff (2014).

5. D. M. Webber, Measurement of the positive Muon lifetime (decay) and determination of the Fermi Constant to part-per-million precision," *Phys.Rev.Lett*.106:041803, the MuLan Collaboration (2011).

6. R. A. Lindy, Precision measurement of the  $\mu$ + Lifetime, *Phys. Rev.***125** (5): 1686–1696 (1962).

7. V. Tischchenko, Precision measurement of the positive muon lifetime by the MuLan collaboration," *Nuclear Physics B - Proceedings Supplements* **225–227**, April–June, pp. 232-235 (2013).

8. C. Barazandeh, A Cosmic Ray Muon, *Journal Physics Conference Series***770**, 012050, P.2, Section 2.1 (2016).

9. *Physics OpenLab*, January 10, URL: http://physicsopenlab.org/2016/01/10/cosmic-muonsdecay/ (2016) Cosmic Ray Meeting, February, 2017, Slide 10:  $2.050 \pm 0.040 \mu$  sec, Slide 11:  $2.080 \pm 0.110 \mu$ sec, Slide 12:  $1.90 \pm 0.190 \mu$ sec (2017).

10. M. Adams, Cosmic Ray Meeting. February, 2017, Slide 10, Slide 11, Slide 12. URL: https://indico.cern.ch/event/596002/contributions/2463437/attachments/1410577/2157296/A dams-Rome.pdf (2017).

11. R. M L Baker, Jr, A working hypothesis on the Muon-decay time shortening and time, J. of Space Science and Technology 25, No. 3, 60-77 (2019).

12. R. M L Baker, Jr, A Theory of Our Universe, *Journal of High Energy Physics, Gravitation and Cosmology* **6**, No. 4, 1-16 (2020).

13. F. Li, R. M L Baker, Jr, Detection of high-frequency gravitational waves by superconductors, *International Journal of Modern Physics* B **21**, 3274-3278 (2007).

14. R. M L Baker, Jr, "Gravitational Wave Detector", Chinese Patent No. 018144223.0 (2001).

15. R. Clive Woods, R. M L Baker, Jr. F. Li, G. Stephenson, E. Davis, A. W. Beckwith, A new theoretical technique for the measurement of high-frequency relic gravitational waves, . 2, 498-518, (2011).

16. A. W. Beckwith, R. M L Baker, Jr, Value of high-frequency relic gravitational wave (HFRGW) detection to astrophysics and fabrication and utilization of the Li-Baker HFRGW Detector, *Journal of High Energy Physics, Gravitation and Cosmology* **6** 1-20, (2019).

17. Fang-Yu Li, , Hao Wen, Zhen-Yun Fang , Di Li, Tong-Jie Zhang, Electromagnetic response to high-frequency gravitational waves having additional polarization states: distinguishing and probing tensor-mode, vector-mode and scalar-mode gravitons, *The European Physical Journal C* **80**, 879, (2020).

18. Aghanim, N; Akrami, Y; Ashdown, M; Aumont, J; Baccigalupi, C; Ballardini, M; Banday, AJ; Barreiro, RB; Bartolo, N; Basak, S; Benabed, K; Bernard, JP; Bersanelli, M; Bielewicz, P; Bock, JJ; Bond, JR; Borrill, J; Bouchet, FR; Boulanger, F; Bucher, M; Burigana, C; Butler, RC; Calabrese, E; Cardoso, JF; Carron, J; Casaponsa, B; Challinor, A; Chiang, HC; Colombo, LPL;

Combet, C; Crill, BP; Cuttaia, F; De Bernardis, P; De Rosa, A; De Zotti, G; Delabrouille, J; Delouis, JM; Di Valentino, Planck 2018 results, *Astronomy & Astrophysics* 641, 56 (2020).

19. A. G. Riess, C. Stefano; Y. Wenlong M. Lucas, D. <u>Scolnic</u>, Large Magellanic Cloud Cepheid Standards Provide a 1% Foundation for the Determination of the Hubble Constant and Stronger Evidence for Physics beyond ΛCDM, *The Astrophysical Journal* **876**, 1, 217-243 (2019).

20., R. M L Baker, Jr., B. S. Baker "Interdisciplinary Communication: from Gravitational Waves to Multiuniverses", *Journal of Systematics, Cybernetics and Informatics Special Issue "Rigor and Inter-Disciplinary Communication"* **18**, No. 1, 217-243 (2021).

21. A. Burrows, D. Vartanyan, Core-collapse supernova explosion theory, *Nature* **589**, 29-39, 7 January. 29-39 (2021).

22. S. Turner, L. McGee, M. Humayan, J. Creech, B. Zanjda, Carbonaceous chondrite meteorites experienced fluid flow within the past million years, *Nature* **371**, Issue 6525, 164-167 (2021).

23. J. Wardlow, Speedy galaxy evolution, *Science* **371**, 6530, 674-675 (2021).

24. F. Lelli, E. M. Di Teodoro, F. Fraternali, A. W. S. Man, Zhi-Yu Zhang, C. De Breuck, T. A. Davis, R. Malolino, A massive stellar bulge in a regularly rotating galaxy 1.2 billion years after the Big Bang, *Science* **371**, 6530, 713-716 (2021).

### ACKNOWLEDGEMENTS

Andy Beckwith, Nagib Callaos, Paul Murad, R. Clive Woods, Eric Davis, Gary Stephenson and Giorgio Fontana have provided encouragement for many of our "out of the box" ideas including our theory of the variable speed of time. Mounir Belgacem has given valuable assistance with the preparation of the figures. **Funding:** All funding for this paper was exclusively and personally provided by the authors and no external funding was utilized. **Author contributions:** Conceptualization and all analyses: R.M L B., Jr and B. S. B. and introduction of entropy and many HFGW-detection concepts FY L. **Competing Interests:** There were no competing interests of any author.